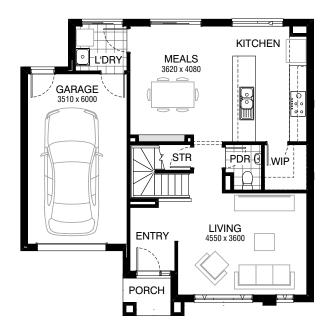
11.5m 16.0m

Total squares 17.2sq

**⊟**3

€ 2.5







GROUND FLOOR FIRST FLOOR

#### FLOORPLAN OPTIONS

All available ready-to-go floorplan options for this design can be viewed on the following pages, or visit www.burbank.com.au.

Facades available:	
Condor, Matisse, Monet	
Overall home width	10.31m
Overall home length	10.43m

Total	159.8m <sup>2</sup>	17.2sq
Porch	2.2m <sup>2</sup>	0.2sq
Garage	23.8m <sup>2</sup>	2.6sq
Residence	133.8m <sup>2</sup>	14.4sq

Listed details based on Condor façade floorplan (illustrated)

11.5m 16.0m

**FLOORPLAN OPTIONS** 

**⊟**3

🔔 2.5





## Option K-1

Provide kitchen option with 1no. laminated open shelf above refridgerator space

11.5m 16.0m

**FLOORPLAN OPTIONS** 

**□3** 

€ 2.5





## Option K-2

Provide Kitchen Option with 1no. MW. provision in lieu of 1no. 600mm base cabinet to kitchen island. Adjust bench top to suit

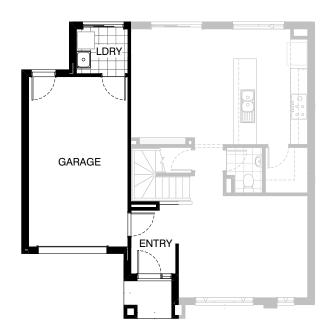
11.5m 16.0m

**FLOORPLAN OPTIONS** 

**⊟**3

₾ 2.5





## **Option LD-1**

Delete door to Laundry from Meals, re-swing door from Garage and provide hinged access door to Garage off Entry.

11.5m 16.0m

**FLOORPLAN OPTIONS** 

**⊟**3

€ 2.5





## **Option LD-2**

Provide Laundry Upgrade with laminated inset trough, 1no. 800mm base cabinet and 1no. 800mm overhead cabinet with additional tiled splashback and bench top to suit.

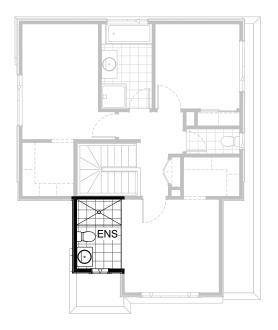
11.5m 16.0m

**FLOORPLAN OPTIONS** 

**⊟**3

€ 2.5





# **Option ENS-1 FF**

Provide Ensuite upgrade with wall to wall tiled shower base in lieu of standard 1no. 900mm x 900mm polymarble shower base and delete void to suit.

Note: This Option can only be used with the Condor facade

11.5m 16.0m

**FLOORPLAN OPTIONS** 

**⊟**3

€ 2.5





## **Option ENS-2 FF**

Provide Ensuite option with 1no. wall to wall tiled shower base, 1no. 1482mm wide vanity unit with 2no. basins, 1no. 720mm cavity sliding door and 1no. 1027mm x 1210mm aluminium awning window to suit.

Note: This Option can only be used with the Condor facade

11.5m 16.0m

**FLOORPLAN OPTIONS** 

**⊟**3

€ 2.5





# **Option EP-1**

Provide Alfresco to rear of Meals / Kitchen with tiled hip roof, structural concrete floor, light point and 2no. 470mm x 470mm brick piers.
Increases area by 20.18m².
Increase length by 3240mm.

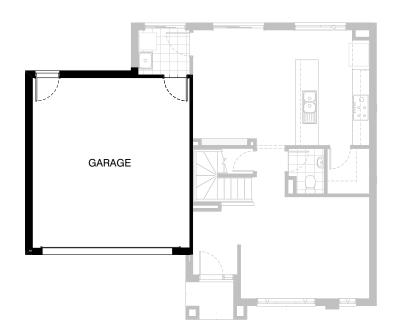
11.5m 16.0m

**FLOORPLAN OPTIONS** 

**⊟**3

₾ 2.5





# Option G-1

Provide double car Garage including additional Garage door as per colour selection.
Increases area by 13.19m².
Increases width by 2040mm.